THE OFFICIAL GILLETTESTADIUM **APP TUTORIAL**





FREE WIFI

Remember to connect to our free "GilletteStadium" WiFi. Verizon customers auto-connect to "VerizonWiFiAccess."

- Gain access to live Gillette Stadium game cameras and replays
- Enter to win exclusive giveaways

WHILE ON WIFI, **TAKE ADVANTAGE OF:**

- NFL RedZone
- Game replays
- Exclusive camera angles
- Real-time alerts including traffic, weather, parking, and gate open times
- Stats, NFL scores and more!
- Event calendar and updates
- Giveaways and photo fun



STADIUM GUIDE & GUEST ASSISTANCE

From the Gillette Stadium app

- home screen, click STADIUM Access the stadium A-Z Guide
 - Ask us chat tool
 - Report an issue
- directions, and more

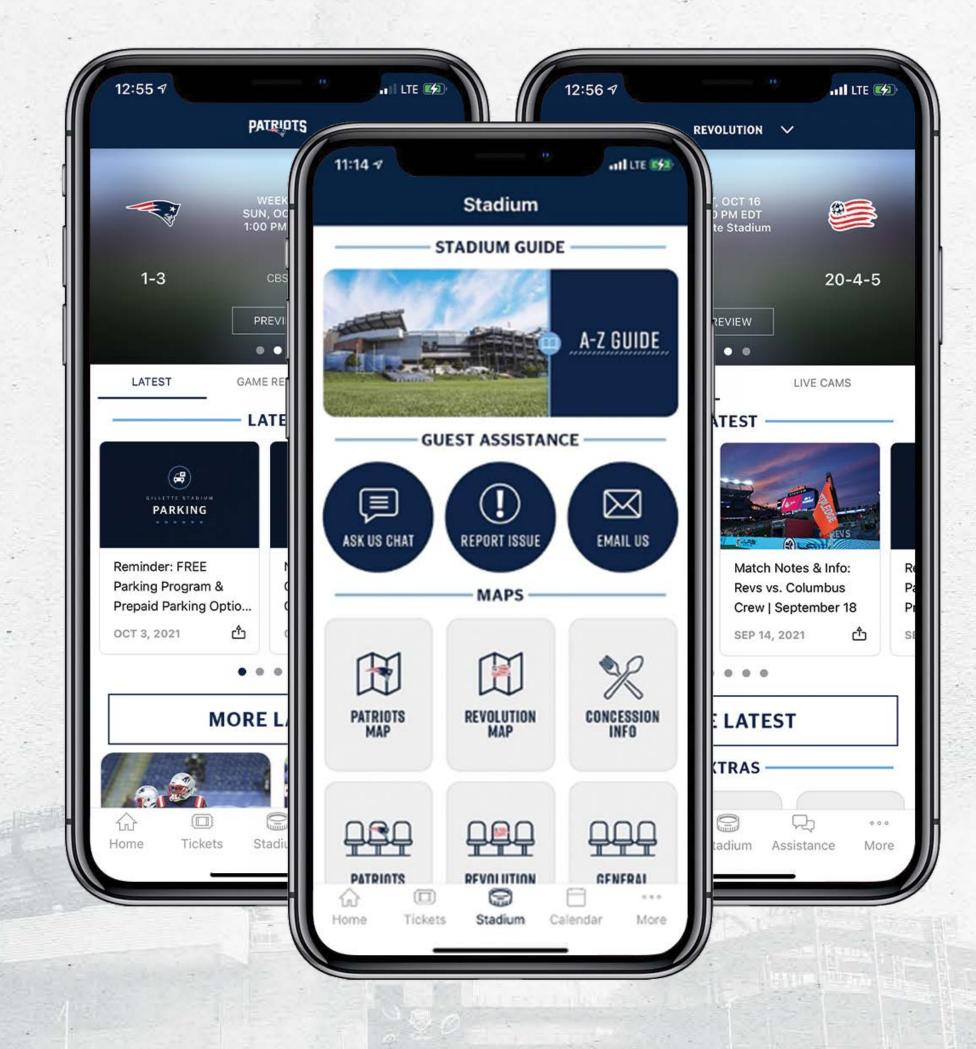
Maps, seating, parking,



PUSH NOTIFICATIONS

From the Gillette Stadium app home screen, click MORE > **NOTIFICATIONS & Settings**

 Receive notifications for game and event days including traffic, parking, gate times, weather and more



DON'T WAIT!

DOWNLOAD YOUR MOBILE TICKETS NOW BEFORE YOU HEAD TO THE GATES

IMPORTANT: We recommend you add your ticket(s) to your mobile wallet before arrival for easy

access when entering the gates. Be sure to have your barcode visible on your phone when you approach the stadium gate. Screenshots of barcodes will not be accepted.





GILLETTE STADIUM Available via the Apple App Store or Google Play; search

"Gillette Stadium" 3. MANAGE TICKETS

1. DOWNLOAD THE



You must log in to your Gillette **Stadium Ticketmaster account**

YOUR ACCOUNT

2. LOG IN TO

to scan your tickets 4. VIEW BARCODE

Tap the icon for the game/event



the bottom of the screen, then select MANAGE TICKETS or

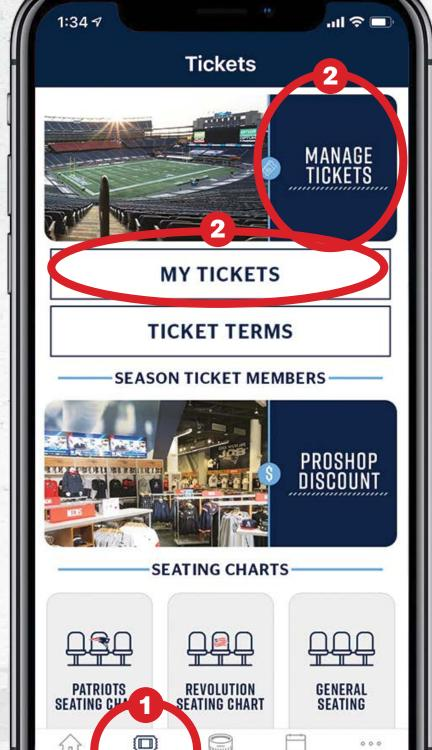
First, click the Tickets icon on

MY TICKETS



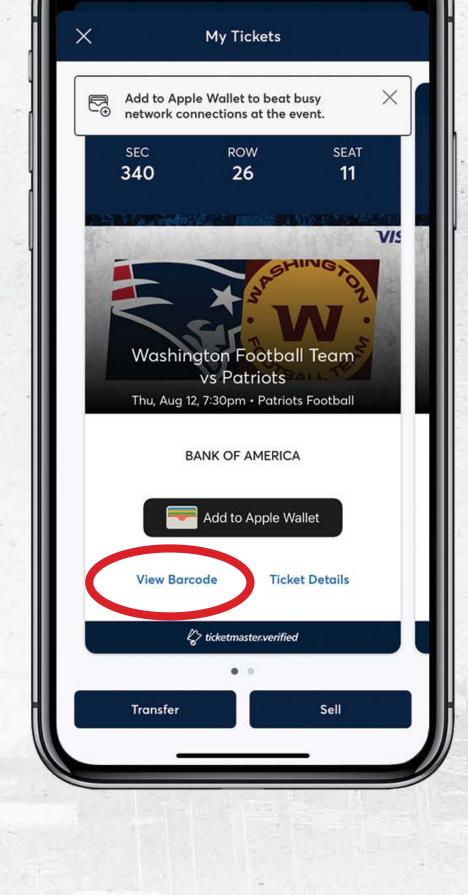
you are attending, then select **VIEW BARCODE to display your**

ticket barcode III LTE



tadium Calendar

More





https://www.gillettestadium.com/tickets/mobile/